PARENT USER GUIDE

school aid

What is school aid?



Schoolaid is a platform created for schools and parents that facilitates internal processes by carrying them out automatically and online.





- Real time monitoring and location of school transportation
- Better communication between parents & school
- School Add-ons
- Emergency notification center
- Face ID, Touch ID, Pattern Log-in
- Better school-parent relationships



DOWNLOAD THE APP



Available in

APP STORE



PLAY STORE





HOW TO ACCESS THE APP?

Step 1. Insert User (Same user as SchoolBuzz)

Step 2. Insert Password



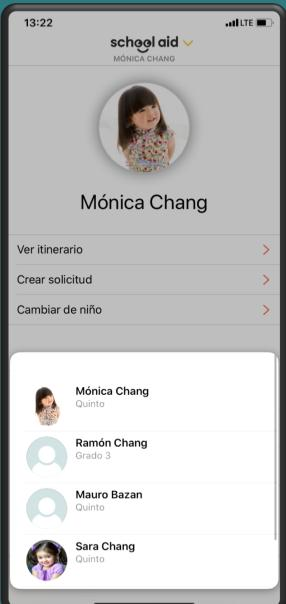


GETTING STARTED

Once you enter the app, your child's profile will be displayed, and you will have access to:

- Your child's itinerary
- Creating permission slips and permits
- Your other children's profiles
- School links
- Map to check your child's location
- Notification center
- Settings



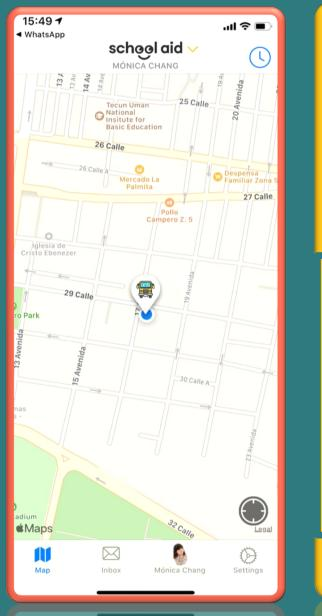




LOCATE YOUR SCHOOL BUS

In this section, you can:

- Locate your child's bus at all times.
- Access your child's bus route, stops, and status.
- Access your notification history.







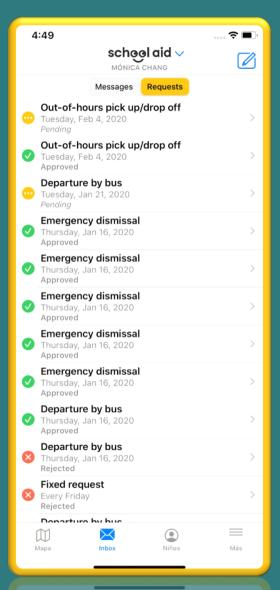
NOTIFICATIONS

In this section, you can:

Read school announcements.

Review the status of any permit/request you submit.





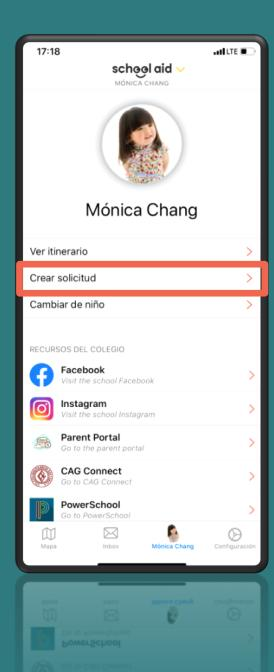


PERMITS

To create a permit:

Go to your child's profile and select "crear solicitud."

It will redirect you to a page where you can choose the type of permit/request you need.







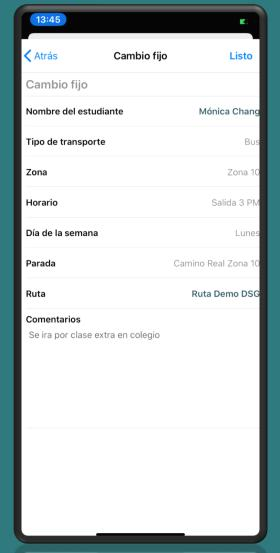
PERMANENT CHANGE

This permit allows you to notify the school if you make a permanent change in your child's transportation route or method.

When to use this option:

- If your child travels by car and you want to change and have him/her travel by bus from now on.
- If your child travels by bus and you want to change and have him/her travel by car from now on.
- If your child travels by bus and you want to change his/her bus route permanently.







TRANSPORTATION CHANGE: BUS

This permit allows you to make a temporal change in your child's regular transportation route/method.

When to use this option:

- If your child travels by bus, but on a specific day, he/she will go on a different bus route.
- If your child travels by bus, but on a specific day he/she will get off on a different bus stop.
- If your child travels by car but on a specific day, he/she will travel by bus.
- If your child is going to a friend's house and they will be traveling by bus.





TRANSPORTATION CHANGE:

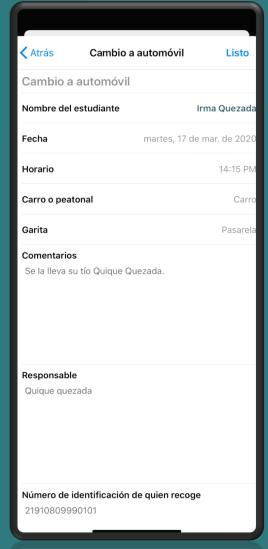
This permit allows you to make a temporal change in your child's regular transportation method.

When to use this option:

- If your child travels by bus, but you want to pick him up at school on a specific day.
- If your child is going to a friend's house and they will be traveling by car.
- If your child is being picked up at school by someone who does not regularly pick him/her up.

Fill out the form and send it. You will receive a notification from the school confirming your request.





นอบดอดลอดบดม

Número de identificación de quien recoge

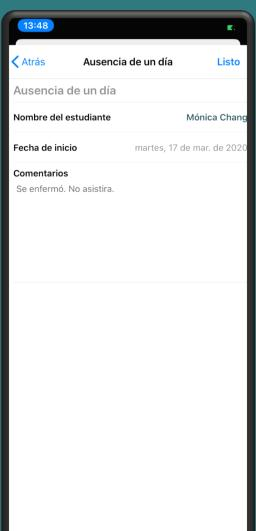


ANTICIPATED ABSENCE

The **anticipated absence** permit is used to request permission in advance if your child is absent from school for a period of time.

This request is submitted in advance if your child will be absent because of a competition, appointment, trip, etc.







ABSENCE NOTICE

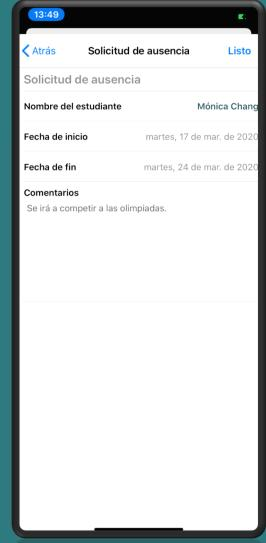
The **absence notice** lets the school know that your child will be absent that day and explains why.

This request is required in case of an emergency.

What is an Emergency?

- Death of a friend or family member
- Health situation
- Personal security situation
- Accident
- City wide delays/situations
- Natural Disasters







SETTINGS

In this section, you will:

Edit your preferences.

Activate your security authentication to access the application.

Change your password. Sign out.





CONTACT US

For more information please contact the Transportation Office:

jmarroquin@cag.edu.gt

(502) 2500-9595 Ext. 2095